

Green Magic Co. UK Ltd Waltham Business Park Brickyard Road Swanmore Southampton SO32 2SA Tel. 01489 8969999 Email. sales@greenmagic.co.uk For current prices and available options please visit the relevant product page – see link in footer.

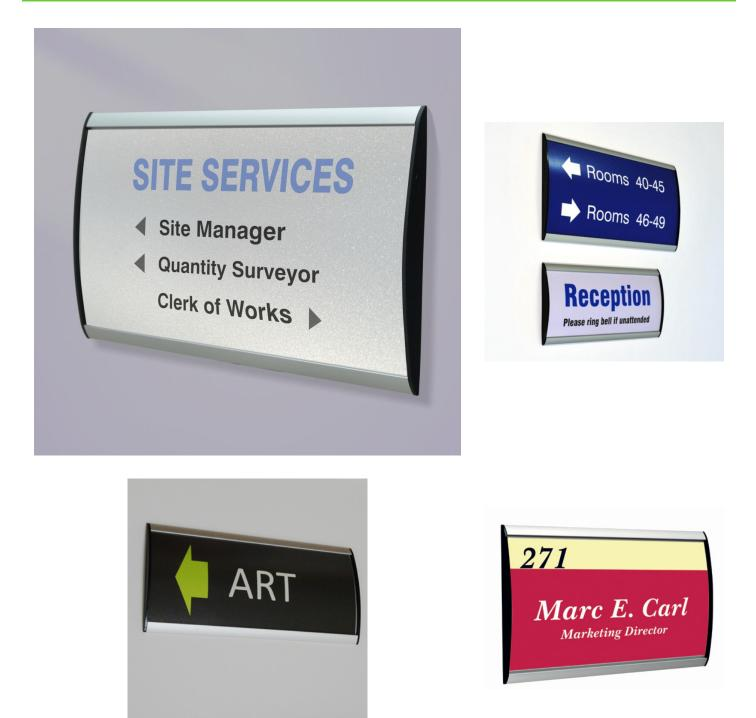


# Interior directional signs 25 or 30 cm wide with tape

## **Short Description**

- Direction signage system with easy stick-to-the-wall or door adhesive tape pre-applied
- Value indoor directions wall signs with flex-in front lens to protect your own printed insert
- Stick-on only model easy to apply and is very secure on most surfaces.

## **Product Images**



## Description

### Direction system - 25 or 30cm slat length

This value direction system for indoor directions is a great option for businesses looking to enhance interior wayfinding on a budget. The signage slat system is available in two widths to suit most buildings and has a curved silver aluminium body and a clear plastic (PETG) print protector. This type of sign is particularly good when directional signs need to be changeable, for instance, when room or department locations change.

- Robust curved metal sign in brushed silver finish with clear plastic (PETG) print protector and black end caps.
- Supplied with adhesive tape pre-applied to the back of the sign for mounting either directly to the wall or onto a backing board.
- Can be used with printed sign inserts or flexible sign substrates up to 1mm thick (eg. for use with engraving laminates).
- Supplied with a suction tool to aid removal of plastic protector.
- Two sizes of 10x25 cm and 15x30 cm.

For higher-specification curved aluminium door signs which can be screwed to the wall please refer to the links below.

HOW TO DESIGN YOUR SIGN for 10 x 25 cm wall sign Various graphics software packages can be used but if you prefer to use Word these tips might help:

Go into Layout Tab and select Orientation>Landscape (so it will fit onto A4 paper)

Go into Insert tab Text Box>Draw a text box (or adapt a ready-made Word text box).

Use size controls to accurately set the box height to 10cm and width to 25cm. You can use this as a trimming guide after printing.

Click inside the box to start typing adjusting font type and font size to achieve your desired layout. Make sure you leave enough space all around your text.

#### HOW TO DESIGN YOUR SIGN for 15 x 30 cm wall sign

Adapt the above instructions to this larger size - but ideally use an A3 size printer as the longest side of A<sub>4</sub> is slightly less than the optimum (29.7 cm instead of 30 cm).

#### About this range of wall signs

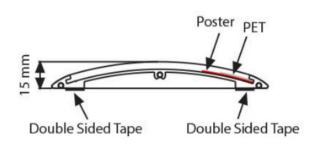
All curved aluminium signs in this range are supplied with black plastic end caps and come with a sunction tool to make it easy to remove the plastic cover sheet. The table below covers all sizes in the range defining the size of print you require and indicating the top and bottom margin which will not be visible once the print is inserted into the slat.

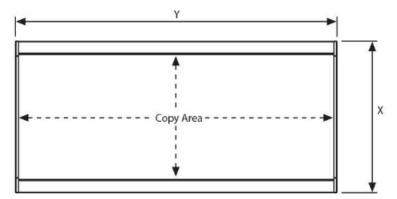
Item.	External size	Print size	Visible copy size
WDS.50.150	68 x 156 mm	52 X 150MM	46 x 150mm
WDS.50.250	68 x 156mm	52 x 250mm	46 x 250mm
WDS.75.150	90 x 156mm	74 X 150MM	68 x 150mm
WDS.75.250	90 x 256mm	74 x 250mm	68 x 250mm
WDS.100.250	120 x 256mm	105 X 250mm	99 x 250mm
WDS.100.600	120 x 606mm	105 x 600mr	n 99 x 600mm
WDS.150.300	162 x 306mm	148 x 300mm	142 X 300mm
WDS.150.600	162 x 606mm	148 x 600mm	142 x 600mm

More Information

**Dimensions For Wayfinder Signs** The table below defines the size of print you require, indicating copy size which denotes how much of the print will be visible once your print is inserted into the slat.

Wayfinding Signs - Wall Mounted				
MODEL	EXTERNAL (x-y)	POSTER	COPY	
WDS.100.250	120 x 256 mm	105 x 250 mm	99 x 244 mm	
WDS.150.300	162 x 306 mm	148 x 300 mm	142 x 300 mm	





All curved aluminium signs in this range are supplied with black plastic end caps and come with a suction tool to make it easy to remove the plastic cover sheet.

Delivery and Returns	<ul> <li>We offer a choice of delivery options tailored to the goods selected and your location, calculated for you automatically in the Checkout.</li> <li>When feasible, you will be offered options for Free, Economy or Next Day delivery.</li> <li>Any product returned by the purchaser must be unused and in its original packaging, which should be unmarked. If goods are received damaged or faulty we will take care of the problem.</li> <li>For detailed information about Delivery charges or Returns and refund policies, please click on the links below.</li> </ul>
Include in Google Feed	Yes
Postable	No
Small parcel	No
Oversize	No

#### Product Dimensions

